

2018 Annual General Meeting

Jim Askew, Chairman; and Mick Wilkes, President and CEO

CONSISTENTLY DELIVERING ON COMMITMENTS
INNOVATION | PERFORMANCE | GROWTH



Cautionary and Technical Statements

Cautionary Notes - Information Purposes Only

The information contained in this presentation is provided by OceanaGold Corporation ("OGC") for informational purposes only and does not constitute an offer to issue or arrange to issue, or the solicitation of an offer to issue, securities of OGC or other financial products. The information contained herein is not investment or financial product advice and has been prepared without taking into account the investment objectives, financial situation or particular needs of any particular person. The views, opinions and advice provided in this presentation reflect those of the individual presenters only. No representation or warranty, express or implied, is made as to the fairness, accuracy, completeness or correctness of the information, opinions and conclusion contained in this presentation. To the maximum extent permitted by law, none of OGC or any of its directors, officers, employees or agents accepts any liability, including, without limitation, any liability arising out of fault or negligence, for any loss arising from the use of the information contained in this presentation. Furthermore, this presentation does not constitute an offer of shares for sale in the United States or to any person that is, or is acting for the account or benefit of, any U.S. person (as defined in Regulation S under the United States Securities Act of 1933, as amended (the "Securities Act")) ("U.S. Person"), or in any other jurisdiction in which such an offer would be illegal. OGC's shares have not been and will not be registered under the Securities Act.

Cautionary Statement Concerning Forward Looking Information

Certain information contained in this presentation may be deemed "forward-looking" within the meaning of applicable securities laws. Forward-looking statements and information relate to future performance and reflect OGC's expectations regarding the generation of free cash flow, execution of business strategy, future growth, future production, estimated costs, results of operations, business prospects and opportunities of OGC and its related subsidiaries. Any statements that express or involve discussions with respect to predictions, expectations, beliefs, plans, projections, objectives, assumptions or future events or performance (often, but not always, using words or phrases such as "expects" or "does not expect", "is expected", "anticipates" or "does not anticipates" or "intends", or stating that certain actions, events or results "may", "could", "would", "might" or "will" be taken, occur or be achieved) are not statements of historical fact and may be forward-looking statements. Forward-looking statements are subject to a variety of risks and uncertainties which could cause actual events or results to differ materially from those expressed in the forward-looking statements and information. They include, among others, the accuracy of mineral reserve and resource estimates and related assumptions, inherent operating risks, and those risk factors identified in OGC's most recent annual information forms prepared and filed with securities regulators which are available on SEDAR at www.sedar.com under OGC's name.

There are no assurances OGC can fulfil forward-looking statements and information. Such forward-looking statements and information are only predictions based on current information available to management of OGC as of the date that such predictions are made; actual events or results may differ materially as a result of risks facing OGC, some of which are beyond OGC's control. Although OGC believes that any forward-looking statements and information contained in this presentation are based on reasonable assumptions, readers cannot be assured that actual outcomes or results will be consistent with such statements. Accordingly, readers should not place undue reliance on forward-looking statements and information. OGC expressly disclaims any intention or obligation to update or revise any forward-looking statements and information, whether as a result of new information, events or otherwise, except as required by applicable securities laws. The information contained in this release is not investment or financial product advice.

Technical Disclosure

The Mineral Resources for Didipio were prepared by, or under the supervision of, J. G. Moore, whilst the Mineral Resources for Macraes were prepared by S. Doyle. The Mineral Reserves for Didipio were prepared under the supervision of M. Holmes, while the Mineral Reserves for Macraes were prepared by, or under the supervision of, K Madambi. The Mineral Resources and Reserves for Haile were prepared by, or under the supervision of, Joshua Snider, P.E., Erin Paterson, P.E., Lee "Pat" Gochnour, M.M.S.A., John Marek, P.E. and Carl Burkhalter, P.E. The Mineral Reserves and Resources for Waihi were prepared by, or under the supervision of, T. Maton, P. Church and D. Bertoldi. Each of the aforementioned persons is a "Qualified Person" for the purposes of NI 43-101. M. Holmes, S. Doyle, K. Madambi, J. G. Moore, T. Maton and P. Church are Members and Chartered professionals with the Australasian Institute of Mining and Metallurgy and each is a "qualified person" for the purposes of NI 43-101. D. Bertoldi is a fellow of the Australasian Institute of Mining and Metallurgy and is a "qualified person" for the purposes of NI 43-101. Messrs Holmes, Doyle, Madambi, Moore, Maton, Church and Bertoldi have sufficient experience, which is relevant to the style of mineralisation and type of deposits under consideration, and to the activities which they are undertaking, to qualify as Competent Persons as defined in the 2012 Edition of the "Australasian Code for Reporting of Exploration Results, Mineral Resources and Ore Reserves" ("JORC

The resource estimates for the El Dorado property were prepared by Mr. Steven Ristorcelli, C.P.G., of Mine Development Associates, Reno, Nevada (who is an independent Qualified Person as defined in NI 43-101) and conforms to current CIM Standards on Mineral Resources and Reserves.

For further scientific and technical information (including disclosure regarding mineral resources and mineral reserves) relating the Macraes Operation, the Didipio Operation, the Waihi Gold Operation and the Haile Gold Mine Project, please refer to the NI 43-101 compliant technical reports available at sedar.com under the Company's name. For further scientific and technical information (including disclosure regarding mineral resources and mineral reserves) relating to the El Dorado property, please refer to the reports publicly available on SEDAR (www.sedar.com) prepared for Pacific Rim Mining Corp.

General Presentation Notes

All AISC and cash costs are <u>net of by-product credits</u> unless otherwise stated All financials are denominated in US Dollars unless otherwise stated

TODAY'S AGENDA

- 1. INTRODUCTION
- 2. FORMAL BUSINESS OF THE MEETING
- 3. OVERVIEW OF 2017
- 4. OPERATIONS
- 5. GROWTH
- 6. OUTLOOK





YOUR BOARD OF DIRECTORS



Jim Askew
Chairman



Mick Wilkes
President & Chief Executive
Officer



Dr. Geoff Raby *Director*



Paul Sweeney

Director



Nora Scheinkestel

Director



lan Reid
Director



Bill Myckatyn

Director



Diane Garrett

Director



Joey Leviste

Director

WELCOME YOUR NEW DIRECTORS



Nora Scheinkestel
Director

Significant banking and metallic mining experience

- 25+ years on Boards
- Served on the Board of Newcrest, North and Orica
- Project financing of Australasian mining and infrastructure projects
- Former Australian Takeover Panel member
- Centenary medal recipient for Australian Society in Business Leadership



Ian Reid

Director

Extensive Board and corporate experience

- Senior management positions in Caterpillar
- President of Finning (Canada)
- Current serving Director of Banking and Mining Service Companies
- A track record of building and running successful businesses

FAREWELL OF DIRECTORS

Jim Askew (Chairman) "On behalf of the Board, I sincerely thank Diane, Bill and Joey for their Board service to OceanaGold and wish them all the very best in their future endeavours."



Bill Myckatyn

Director



Diane Garrett

Director



Joey Leviste

Director

EXECUTIVE MANAGEMENT TEAM



Mick Wilkes
President & Chief
Executive Officer



Mark Cadzow *EVP and Chief Development Officer*



Scott McQueen

EVP and

Chief Financial Officer



Sharon Flynn
EVP External Affairs and
Social Performance



Craig Feebrey

EVP Exploration



Michael Holmes

EVP and Chief Operating

Officer



Yuwen Ma *EVP Human Resources*



Cody Whipperman *EVP Corporate Development*



Liang Tang
EVP Company Secretary &
Corporate Counsel



2017 HIGHLIGHTS

RECORD ANNUAL NET PROFIT & REVENUE

REDUCED NET DEBT BY ~\$88M

PAID OVER \$12M IN DIVIDENDS, DECLARED ADDITIONAL \$6M IN DIVIDENDS IN Q1/18

STRONG OPERATIONAL PERFORMANCE AT HAILE

CONTINUED POSITIVE EXPLORATION RESULTS AT WAIHI

2017 OVERVIEW

2017 FINANCIAL RESULTS

REVENUE \$724 million

EBITDA \$408 million

NET PROFIT \$172 million

ADJUSTED EPS (fully diluted) \$0.32

ADJUSTED CFPS (fully diluted) \$0.62

2017 OPERATIONAL RESULTS

GOLD PRODUCTION 574,606 oz

GOLD SALES **555,632** oz

COPPER PRODUCTION 18,351 tonnes

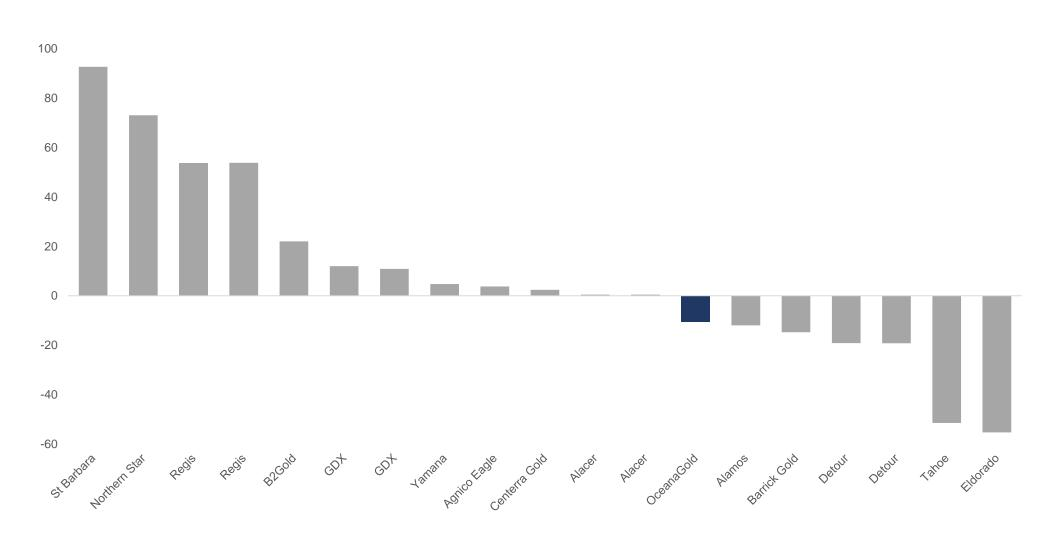
COPPER SALES 18,091 tonnes

AISC **\$617** per oz sold

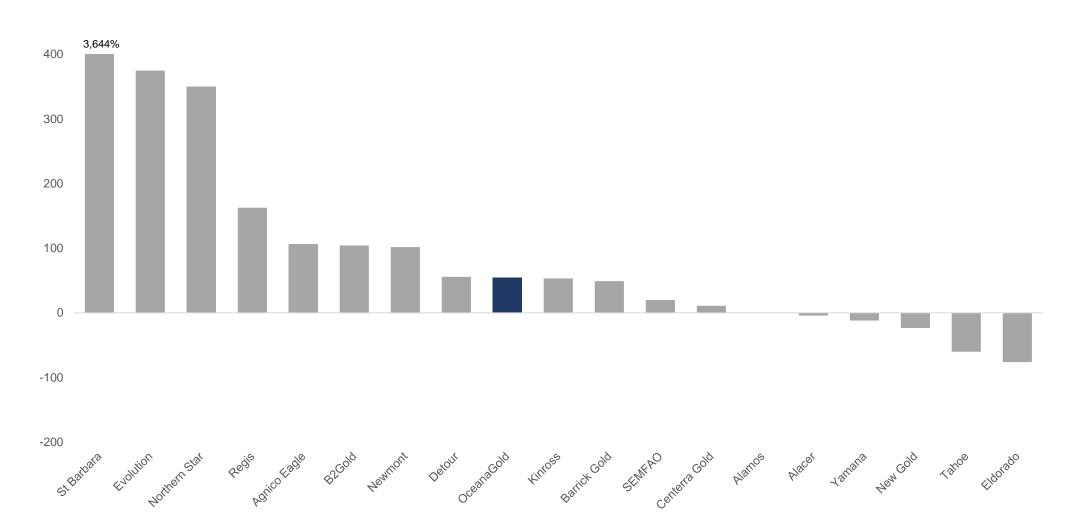
RECORD FINANCIALS

- Record production and sales volumes
- Oct 1 2017 commercial production at Haile
- ► Annual revenue, EBITDA & Net Profit underpins a strong 2017

12 MONTH TOTAL SHAREHOLDER RETURNS

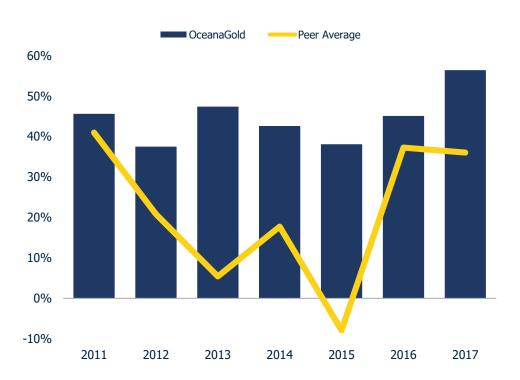


3 YEAR TOTAL SHAREHOLDER RETURNS




TRACK RECORD OF CONSISTENT RETURNS







CONSISTENT PROFITABILITY

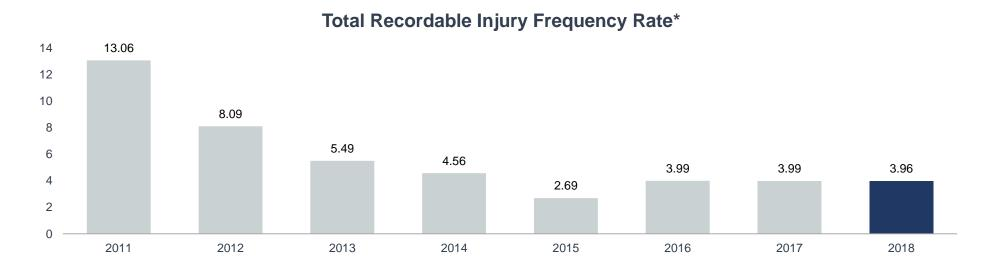




HEALTH & SAFETY PERFORMANCE

2017 - Steady TRIFR performance

- ▶ A continued focus on building employee engagement in safe work practices
- Proactively reinforce hazard control and workplace and behavioural standards through the Gold Standard leadership engagement and inspection activities
- Improve fatality risk management and controls through Principal Hazard Auditing and High Potential Incident investigations



RECOGNISED AS A RESPONSIBLE MINER

SAFETY

► Haile: 2017 Excellence in Safety Award

▶ Didipio: Best Workplace Practices (Gold)

▶ Didipio: Safest Mining Operation and Safest Surface Mining Operation

▶ Didipio: Safest Mineral Processing Award (Concentrator category)

ENVIRONMENT

- ▶ Didipio: Best Practices, Sustainable Mineral Development (Processing)
- Didipio: Presidential Mineral Industry Environmental Award (Platinum)
- ▶ Didipio: Environmental Excellence (Silver)
- ▶ Didipio: Ecology and Economy Award (Special citation)

COMMUNITY

Didipio: Best Community Program (Bronze)



2017 SUSTAINABILITY REPORT

STRENGTHENING SUSTAINABILITY PERFORMANCE

- ▶ 2,068 employees; increased average training hours
- ▶ 87% of procurement investment within host countries
- Annual social investment across all sites increased by 150% YoY
- ▶ Strengthening community support across all sites
- ▶ Implemented company-wide EMS
- ▶ Recycled 85% of mining and processing water

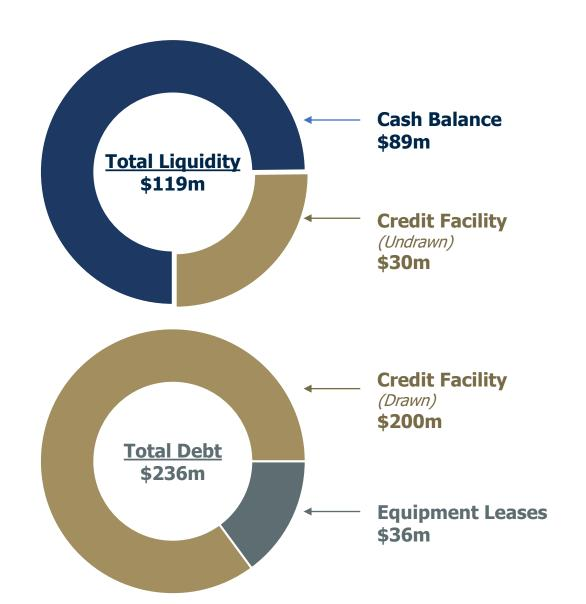




SOLID FINANCIAL PERFORMANCE

GENERATED STRONG CASH FLOWS

- ▶ Increased cash balance by 22% from Q4 2017
- ► Continued to pay down debt
- ▶ Paid dividends of \$0.02 per share
- Continue to invest in growth while paying down debt and returning dividends to shareholders



A STRONG YEAR ACROSS ALL ASSETS



WAIHI

Highlights:

- Martha Project permitting
- Improving productivity and costs
- \$55m FCF in 2017

Production:

• 119,084 ounces

AISC:

• \$759 per ounce sold

AISC Margin:

• \$501 per ounce sold



HAILE

Highlights:

- Commercial production Oct 17
- Continued plant stability
- Haile expansion works underway

Production:

• 118,466 ounces

AISC:

• \$509 per ounce sold

AISC Margin:

\$764 per ounce sold



DIDIPIO

Highlights:

- Record annual production
- U/G progressing to plan

Production:

- 176,790 ounces gold
- 18,351 tonnes copper

AISC:

• \$70 per ounce sold

AISC Margin:

• \$1,191 per ounce sold



MACRAES

Highlights:

- Strong production on Coro Nth.
- Continued positive drill results
- · Golden Point remains a focus

Production:

• 160,266 ounces

AISC:

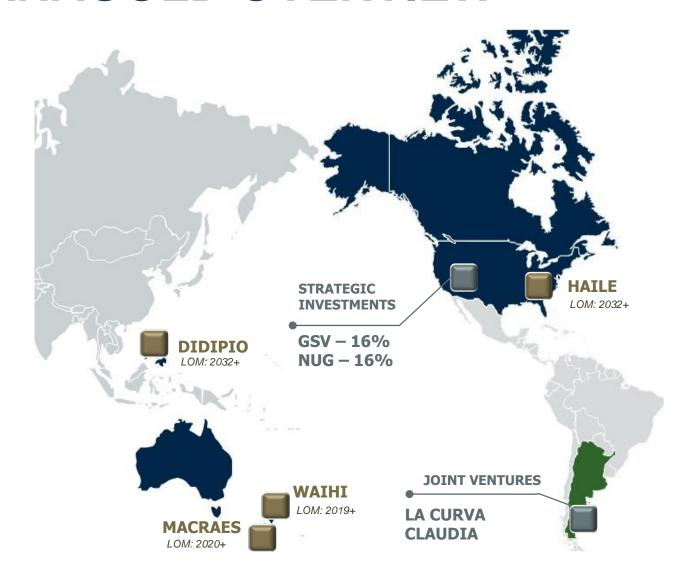
• \$1,115 per ounce sold

AISC Margin:

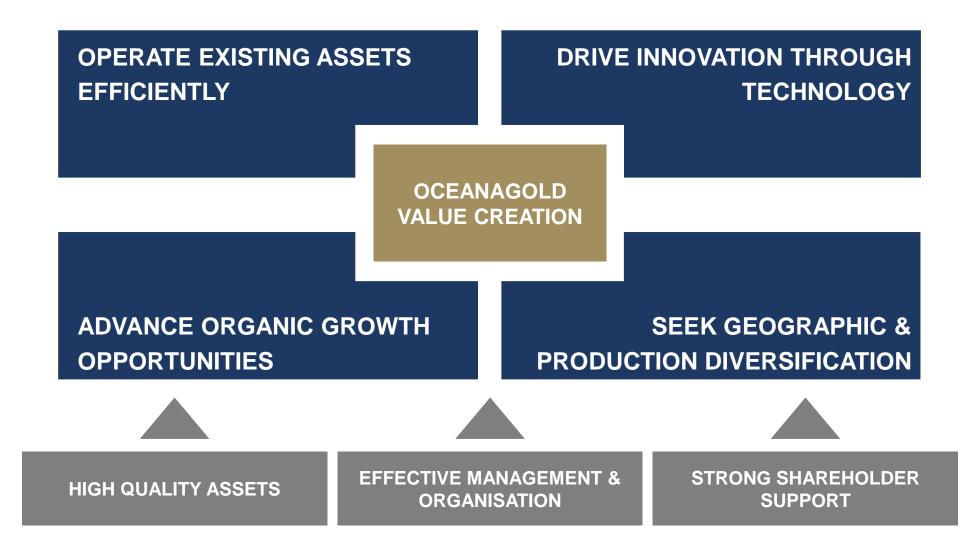
• \$149 per ounce sold



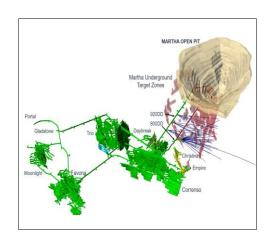
OCEANAGOLD OVERVIEW



CONSISTENT STRATEGY

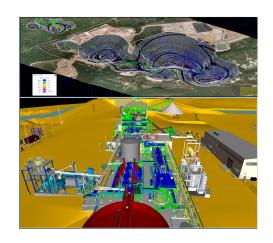


ADVANCING ORGANIC GROWTH



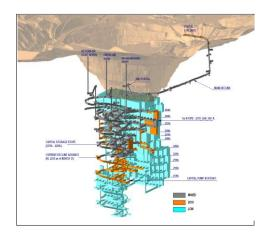
WAIHI

- Continue permitting potential 10-year LOM extension
- Extensive greenfield and brownfields exploration activities



HAILE

- Plant expansion and debottlenecking targeting 4.0Mtpa
- Haile expansion permitting in Q2 2018
- Near mine and regional exploration targets



DIDIPIO

- Continue Panel 2
- U/G ramp-up to 1.6Mt in 2020+
- ~22Mt stockpiled ore
- Continued drilling activities



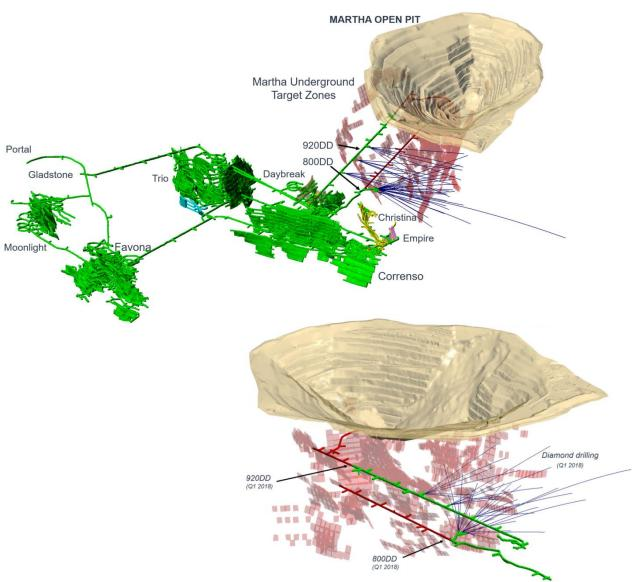
MACRAES

- 10-year potential LOM extension
- Technical study in progress
- Drilling to improve economics
- Continued exploration

WAIHI MINE LIFE EXTENSION

EXPANSION ACTIVITIES

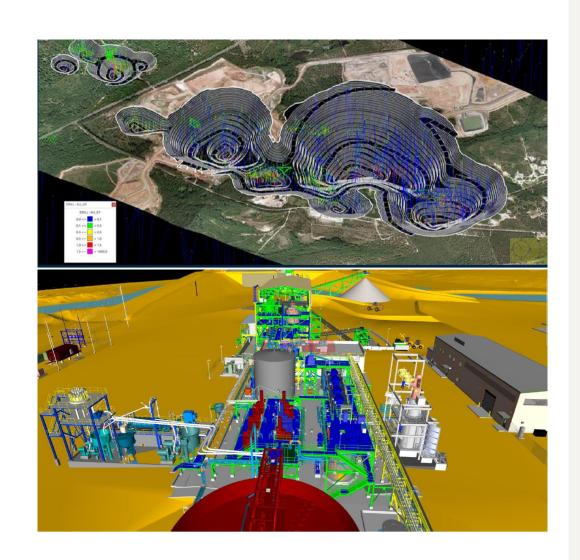
- ► Commenced permitting of Martha Project a potential 10-year LOM extension
- Announced maiden 110,000oz. Resource at Gladstone
- Extensive drilling beneath Martha Pit and at Favona
- ► Continued advancement of other targets



HAILE EXPANSION

EXPANSION ACTIVITIES

- Increased mine life and a 60% increase in net cash flows
- ▶ Increase annual average production to 189,000 ounces
- Commenced works to increase plant throughput to 4.0 Mtpa
- Continue debottlenecking activities within the process plant
- ▶ Q1 2019 commencement of regrind circuit upgrade



DIDIPIO EXPANSION AND EXPLORATION

EXPANSION ACTIVITIES

Construction of Panel 2 continues

▶ Underground ore production rates increasing as expected

- 2018: 500 – 600 kt

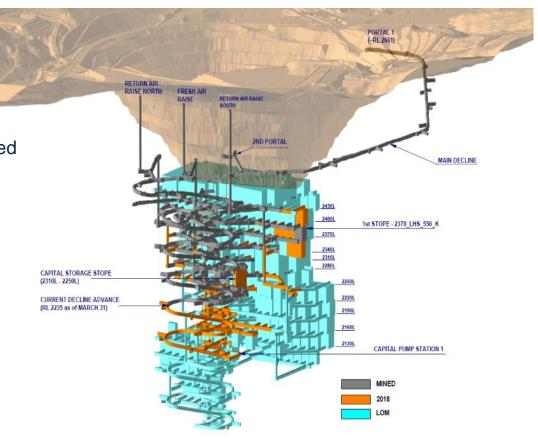
- 2019: 1.2 – 1.3 Mt

2020 and beyond: 1.6 Mt

▶ Increasing grades and mining rates in 2018

EXPLORATION ACTIVITIES

- ≥22,400m of drilling budgeted in 2018
- Resource definition in Panel 1 and Panel 2 for mine planning

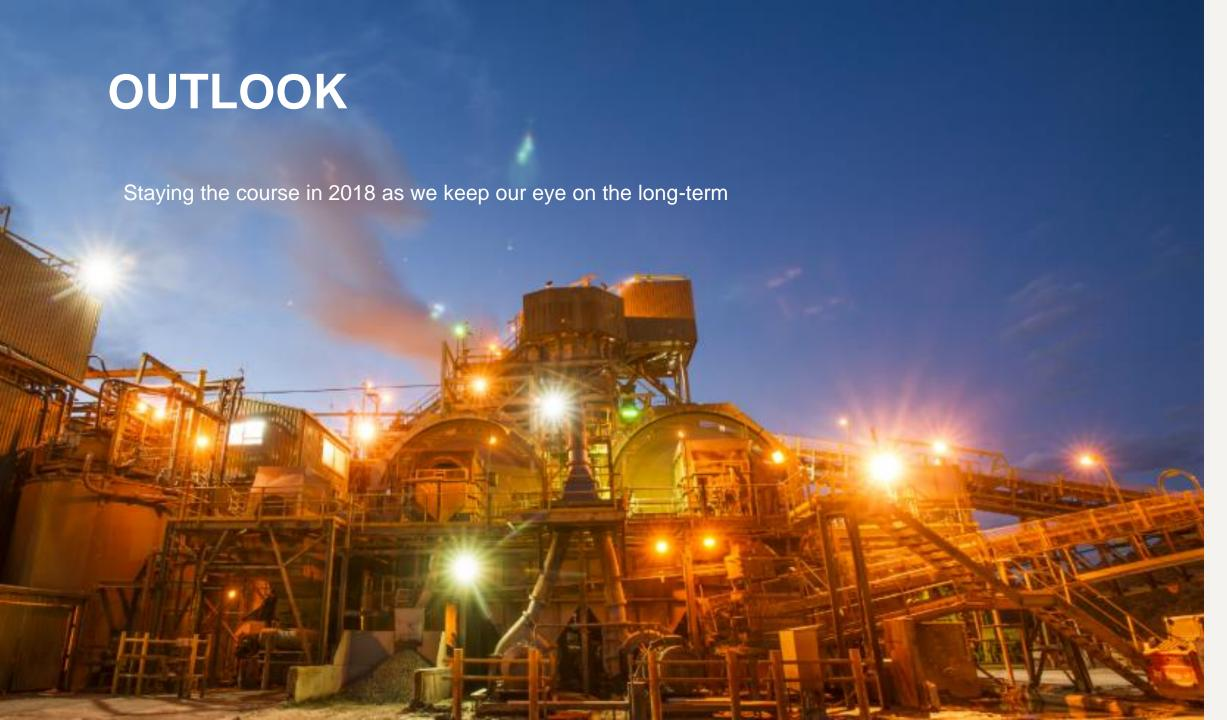


MACRAES RE-DEVELOPMENT

EXPANSION ACTIVITIES

- Resource of 1.49Moz. gold (1)(2)
- ▶ Round Hill / Golden Point Technical study progressing
- ▶ Objective: unlock value through relocation of the plant
- ▶ Mine life extension potential of 10 years
- ► Encouraging drill results at Golden Point are increasing the resource and identifying areas of higher grade





2018 GUIDANCE BY ASSET



WAIHI

Production:

• 75,000 - 85,000 ounces

AISC

• \$750 - \$790 per ounce sold

Capital Expenditure

• Growth: \$20m - \$23m

• Sustaining: \$2m - \$3m

• Pre-strip / UGMD: \$3m - \$4m

• Exploration: \$15m - \$20m



HAILE

Production:

• 135,000 - 155,000 ounces

AISC

• \$725 - \$775 per ounce sold

Capital Expenditure

• Growth: \$40m - \$45m

• Sustaining: \$3m - \$5m

Pre-strip / UGMD: \$22m - \$28m

• Exploration: \$5m - \$7m



DIDIPIO

Production:

• 80,000 - 90,000 ounces

• 15,000 - 16,000 tonnes Cu

AISC

• \$260 - \$310 per ounce sold

Capital Expenditure

• Growth: \$40m - \$45m

• Sustaining: \$5m - \$7m

• Pre-strip / UGMD: \$4m - \$6m

• Exploration: \$1m - \$2m



MACRAES

Production:

• 190,000 - 200,000 ounces

AISC

• \$900 - \$1,000 per ounce sold

Capital Expenditure

• Growth: \$2m - \$3m

• Sustaining: \$10m - \$12m

• Pre-strip / UGMD: \$35m - \$40m

• Exploration: \$3m - \$5m

LOOKING AHEAD(1)

ESTIMATED CASH FLOWS(2)

GOLD PRODUCTION 505,000 oz.

AISC \$750 per oz. sold

CASH FLOW (@\$1,200/oz. Au) > **\$225** million

CASH FLOW (@\$1,300/oz. Au) > **\$275** million

HIGH MARGIN, STRONG YEILDS

- ► Highly competitive consolidated AISC in 2018e⁽³⁾
- Continued strong cash flow yield in 2018e⁽³⁾
- ▶ Budgeted gearing ratio below 5% at end of 2018e
- Generating shareholder value with robust Return on Equity of 8% for 2018e⁽⁴⁾
- Diligently investing capital in 2018e with ROIC⁽⁴⁾ of 11%

⁽¹⁾ Estimates are not guidance and should not be relied on as such.

²⁾ The 2018 figures are based on the mid-point of the Company's 2018 guidance range.

⁽³⁾ Based on RBC figures.

⁽⁴⁾ Based on Canaccord figures.



Corporate Headquarters

Level 14, 357 Collins Street Melbourne, Victoria, 3000 Australia PO Box 355, Flinders Lane Post Office Melbourne, Victoria, 3000 Australia

T: +61 3 9656 5300 F: +61 3 9656 5333

E: info@oceanagold.com

Americas Corporate Office

777 Hornby Street Suite 1910 Vancouver, British Columbia V6Z 1S4 Canada

E: info@oceanagold.com