



Q2 2021 RESULTS

July 2021

CONSISTENTLY DELIVERING ON COMMITMENTS INNOVATION I PERFORMANCE I GROWTH

CAUTIONARY STATEMENT

Cautionary Notes - Information Purposes Only

The information contained in this presentation is provided by OceanaGold Corporation ("OGC") for informational purposes only and does not constitute an offer to issue or arrange to issue, or the solicitation of an offer to issue, securities of OGC or other financial products. The information contained herein is not investment or financial product advice and has been prepared without taking into account the investment objectives, financial situation or particular needs of any particular person. No representation or warranty, express or implied, is made as to the fairness, accuracy, completeness or correctness of the information, opinions and conclusion contained in this presentation, except as otherwise required by law. To the maximum extent permitted by law, none of OGC or any of its directors, officers, employees or agents accepts any liability, including, without limitation, any liability arising out of fault or negligence, for any U.S. person (as defined in Regulation S under the United States Securities Act of 1933, as amended (the "Securities Act")) ("U.S. Person"), or in any other jurisdiction in which such an offer would be illegal. OGC's shares have not been and will not be registered under the Securities Act.

Cautionary Statement Concerning Forward Looking Information

This presentation contains information or statements that constitute "forward-looking" information or statements within the meaning of applicable securities laws. Any statements that express or involve discussions with respect to predictions, expectations, beliefs, plans, forecasts, projections, objectives, assumptions or future events or performance (often, but not always, using words or phrases such as "expects" or "does not expect," "is expected," "anticipates" or "does not expect," "is expected," "anticipates," or "does not expect," "estimates," or "intends," or stating that certain actions, events or results "may," "could," "would," "might," or "will" be taken, occur or be achieved) are not statements of historical fact and may be forward-looking statements. Forward-looking statements are subject to a variety of risks and uncertainties which could cause actual events or results to differ materially from those expressed in the forward-looking statements and information. They include, among others, the accuracy of mineral reserve and resource estimates and related assumptions, inherent operating risks, and those risk factors identified in OGC's most recent annual information forms prepared and filed with securities regulators which are available on SEDAR at www.sedar.com under OGC's profile.

Specific forward-looking statements and information in this presentation relates to, among other things, future performance and reflects OGC's current expectations only at the date of this presentation regarding the generation of free cash flow, execution of business strategy, future growth, future production, estimated costs, results of operations, capital investment, business prospects and opportunities of OGC and its related subsidiaries.

With respect to forward-looking statements or information in this presentation, in making such statements or providing such information OGC has made assumptions regarding, among other things: (i) the accuracy of the estimation of mineral resources and mineral reserves; (ii) that exploration activities and studies will provide results that support anticipated development and extraction activities; (iii) that studies of estimated mine life and production rates at its mineral projects will provide results that support anticipated development and extraction activities; (iv) that OGC will be able to obtain additional financing on satisfactory terms, including financing necessary to advance the development of its project; (v) that infrastructure anticipated to be developed or operated by third parties, will be developed and/or operated as currently anticipated; (vi) that laws, rules and regulations are fairly and impartially observed and enforced; (vii) that the market prices for gold remain at levels that justify development and/or operation of any mineral project; (viii) that COC will be able to obtain, maintain, renew or extend required permits and licenses; (ix) that various environmental and social regulations and requirements do not impact OGC's exploration activities or development plans; (x) that key personnel will continue their employment with OGC; (xi) that the COVID-19 outbreak will not materially impact or delay operations at OGC's mineral projects; and (xii) that OGC will be able to remove the blockade restraining operations at Didipio.

All references to Mineral Reserves and Mineral Resources in this presentation are calculated in accordance with the standards set by the Canadian Institute of Mining, Metallurgy and Petroleum. Actual recoveries of mineral products may differ from Mineral Resources and Mineral Resources as reported due to inherent uncertainties in acceptable estimating techniques. In particular, "Indicated" and "Inferred" Mineral Resources have a great amount of uncertainty as to their existence and economic and legal feasibility. It cannot be assumed that all or any part of an "Indicated" or "Inferred" Mineral Resource will ever be upgraded to a higher category of resource. Readers are cautioned not to assume that all or any part of the mineral deposits in these categories will ever be converted into Proven or Probable Reserves. Mineral Resources that are not Mineral Reserves do not have demonstrated economic viability. The accuracy of any such estimates is a function of the quantity and quality of available data, and of the assumptions made and judgments used in engineering and geological interpretation, the anticipated tonnages and grades that will be mineral Resource estimated level of recovery that will be realized, which may prove to be unreliable and depend, to a certain extent, upon the analysis of drilling results and statistical inferences that may ultimately prove to be inaccurate. Mineral Resource estimates may have to be re-estimated based on: (i) fluctuations in the price of gold or other mineral prices; (ii) results of any estimates; (iv) proposed mining operations, including dilution; (v) the evaluation of mine plans subsequent to the date of any estimates; and other studies; (iv) proposed mining operations, including dilution; (v) the evaluation of mine plans subsequent to the date of any estimates; and other studies; (iv) proposed mining operations, including dilution; (v) the evaluation of mine plans subsequent to the date of any estimates;

There are no assurances OGC can fulfil forward-looking statements and information or that results implied by such forward-looking statements or information will be achieved. Such forward-looking statements and information are only estimates or forecasts based on current information available to management of OGC as of the date that such predictions are made; actual events or results may differ materially as a result of risks facing OGC, some of which are beyond OGC's control. Although OGC believes that any forward-looking statements and information contained in this presentation are based on reasonable assumptions, readers cannot be assured that actual outcomes or results will be consistent with such statements. Accordingly, readers should not place undue reliance on forward-looking statements and information. OGC expressly disclaims any intention or obligation to update or revise any forward-looking statements and information, whether as a result of new information, events or otherwise, except as required by applicable securities laws.

General Presentation Notes All AISC and cash costs are net of by-product credits unless otherwise stated All financials are denominated in US Dollars unless otherwise stated SEE APPENDIX FOR CONTINUED CAUTIONARY STATEMENT RELATED TO TECHNICAL REPORTS



Q2 HIGHLIGHTS

Delivering on Our Commitments





DIDIPIO FTAA COMPLETED

Endorsed and Renewed by the Philippine Government



TERMS

- FTAA renewed for 25 years
- 60/40 net revenue split unchanged
- Additional community benefits



CURRENT PRIORITIES

- Processing and production to commence in Q4 2021
- Sale of concentrate to commence in Q3 2021
- Recruiting and rehiring of workforce underway

SUSTAINABLE PRODUCTION OVER LIFE OF MINE

- Full underground production of 1.6mtpa within 12 months
- Estimate ~10koz gold and ~1kt copper production per month
- First quartile AISC

SUSTAINABILITY

RESULTS

Fundamental to the Way We Do Business

Health & Safety

- TRIFR 3.7 \rightarrow focus on principal hazards (ground stability, energy management, mobile equipment)
- Maintaining strict health and safety protocols related to COVID-19

Carbon Neutral

• 2030 Interim Targets: Planning for physical risk assessments and fleet transition

Human Rights

 Released our first Modern Slavery Statement; reporting on how we protect and respect Human Rights in report at year-end

Environment: Water, Biodiversity & TSFs

Implementing a biodiversity standard across the portfolio



FINANCIAL RESULTS OVERVIEW

Third Consecutive Quarter of Improved Profitability

		Q2 2021	Q1 2021	H1 2021	H1 2020
Revenue	million	182.6	148.9	331.5	234.0
EBITDA	million	89.9	62.0	151.9	54.8
NPAT	million	31.4	16.0	47.4	(57.4)
Adjusted Net Profit / Loss (1)	million	36.9	21.8	58.7	(42.3)
Adjusted EPS (1)	\$/share	\$0.05	\$0.03	\$0.08	\$(0.07)
Avg Gold Price	US\$/oz	\$1,893	\$1,786	\$1,843	\$1,515 ⁽³⁾
Gold Sales	koz	95.9	82.8	178.8	153.3
Cash Flow Overview					
Operating Cash Flow	million	35.8	47.6	83.4	137.3
Investing Cash Flow	million	(80.9)	(71.9)	(152.8)	(84.7)
Financing Cash Flow	million	(5.4)	(6.7)	(12.1)	48.3
Adjusted CFPS ⁽²⁾	\$/share	\$0.13	\$0.09	\$0.22	\$0.09

1. Earnings after tax and before gains/losses on undesignated hedges and impairment and excludes Didipio carrying costs.

2. CFPS = Cash flow per share and adjusted before working capital movements and excludes Didipio carrying costs.

3. Realised gains and losses on gold hedging are included in the consolidated average gold price.

PROFIT & LOSS

<u>~</u>	Revenue increased QoQ on higher sale volumes and higher realised gold price
	EBITDA benefitted from lower operating costs
	Q2 adjusted net profit reflects improved margins on higher total sales

CASH FLOW



Q2 operating cash flow impacted by delivery of 31,111 gold ounces from the Q3 2020 presale



Investing cash flows reflects increased investment at Haile and Martha UG development

Financing cash flow attributable to finance lease repayments



CAPITAL ALLOCATION Investing in Robust Organic Growth Pipeline



Prudent Balance Sheet Invest in Value Total Liquidity⁽¹⁾ **Accretive Growth** Management CASH UNDRAWN **Projects** FACILITY \$50m PRESERVES FINANCIAL FLEXIBILITY **\$92m** ORGANIC GROWTH IN TOP-TIER JURISDICTIONS Total Debt⁽¹⁾ **Return Capital to** Shareholders **DRAWN FACILITY** EQUIPMENT LEASES \$109m \$200m **DIVIDENDS AND SPECIAL DIVIDENDS**



CAPITAL INVESTMENT OVERVIEW

2021 Investment Advances Organic Growth Projects

	202	21	2020		
Consolidated (USDM)	Q2	YTD	Q2	YTD	
General Operating	6.7	14.9	4.2	13.5	
Pre-strip & Capitalised Mining	30.6	46.9	12.3	30.6	
Growth Capital	51.2	90.2	33.5	60.6	
Exploration ⁽¹⁾	6.4	12.2	4.0	8.9	
Total ⁽²⁾	94.9	164.2	54.1	113.7	



1. Capital and exploration expenditure by location includes related regional greenfield exploration where applicable. Corporate capital projects and other greenfield exploration spend including costs associated with Joint Venture arrangements not related to a specific operating region are excluded. These totaled \$0.2 million in the second quarter and \$0.3 million YTD.

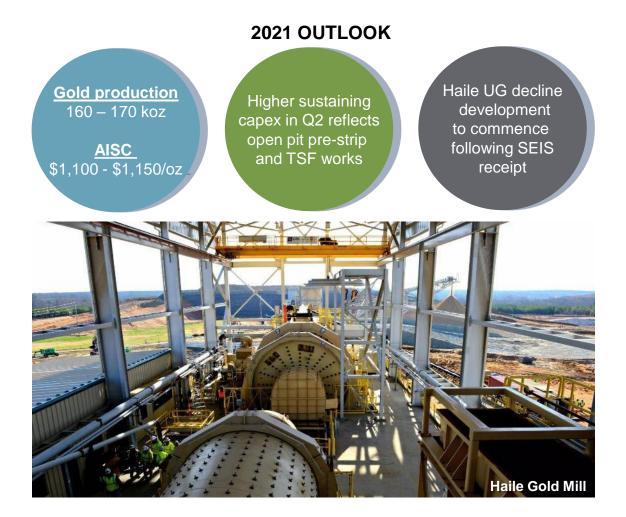
2. Capital expenditure presented on an accruals basis and excludes current period rehabilitation and closure costs at Reefton of \$1.7 million n the second quarter and \$3.8 million YTD.



HAILE OPERATIONS OVERVIEW

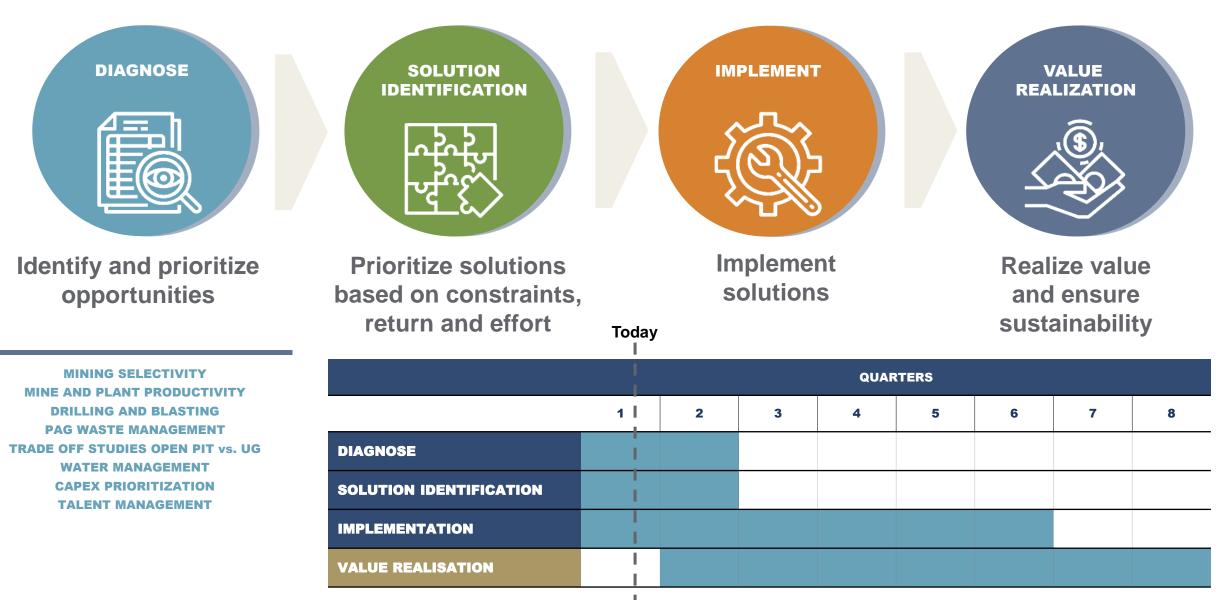
Record Quarter and First Half Performance

		Q2 2021	Q1 2021	H1 2021	H1 2020
TRIFR (12-mma)	per million work hours	2.6	3.0	2.6	6.1
Gold Production	koz	57.2	44.3	101.6	60.1
Gold Sales	koz	59.3	45.2	104.5	65.0
Cash Costs	per oz sold	\$615	\$773	\$684	\$1,073
Site AISC	per oz sold	\$922	\$994	\$953	\$1,482
Operating Physica	als				
Material Mined	kt	11,047	10,639	21,686	18,757
Waste Mined	kt	10,266	9,621	19,887	17,357
Ore Mined	kt	781	1,018	1,799	1,399
Mill Feed	kt	836	675	1,512	1,803
Mill Feed Grade	g/t	2.49	2.46	2.48	1.34
Recoveries	%	85.5	82.7	84.3	77.2
Operating Costs					
Mining Costs	per tonne mined	\$2.60	\$2.99	\$2.79	\$2.55
Processing Costs	per tonne milled	\$14.47	\$18.32	\$16.19	\$11.92
Site G&A Costs	per tonne milled	\$4.83	\$7.77	\$6.14	\$5.62



HAILE SITE REVIEW

Achieving Full Potential Over the Life of Mine



MACRAES OPERATIONS OVERVIEW

Mining and Milling Disruptions Impact First Half

		Q2 2021	Q1 2021	H1 2021	H1 2020
TRIFR (12-mma)	per million work hours	6.5	5.2	6.5	1.5
Gold Production	koz	32.7	34.5	67.2	67.1
Gold Sales	koz	33.2	34.5	67.7	68.0
Cash Costs	per oz sold	\$897	\$818	\$857	\$784
Site AISC	per oz sold	\$1,524	\$1,335	\$1,428	\$1,106
Operating Physica	als				
Material Mined	kt	12,882	11,933	24,815	23,028
Waste Mined	kt	11,625	10,625	22,250	20,177
Ore Mined	kt	1,258	1,308	2,566	2,910
Mill Feed	kt	1,124	1,233	2,357	2,585
Mill Feed Grade	g/t	1.09	1.03	1.06	1.00
Recoveries	%	82.7	84.3	83.6	80.4
Operating Costs					
Mining Costs	per tonne mined	\$1.34	\$1.27	\$1.31	\$1.02
UG Mining Costs	per tonne mined	\$61.56	\$59.20	\$60.47	\$42.36
Processing Costs	per tonne milled	\$9.68	\$7.88	\$8.74	\$6.64
Site G&A Costs	per tonne milled	\$3.27	\$2.56	\$2.90	\$2.13




OCEANAGOLD 11

WAIHI OPERATIONS OVERVIEW

SAG Mill Upgraded and Sustained Milling Recommenced in Q2

		Q2 2021	Q1 2021	H1 2021	H1 2020
TRIFR (12-mma)	per million work hours	8.5	10.5	8.5	5.3
Gold Production	koz	3.9	4.3	8.3	12.2
Gold Sales	koz	3.4	3.1	6.5	13.5
Cash Costs	per oz sold	\$1,215	\$972	\$1,099	\$432
Site AISC	per oz sold	\$1,223	\$702	\$976	\$376
Operating Physica	als				
Material Mined	kt	74.6	50.4	125.0	56.5
Waste Mined	kt	12.4	4.3	16.7	1.0
Ore Mined	kt	62.2	46.1	108.3	55.6
Mill Feed	kt	43.1	49.0	92.1	57.4
Mill Feed Grade	g/t	3.13	3.12	3.12	7.44
Recoveries	%	90.7	88.4	89.5	87.9
Operating Costs					
Mining Costs	per tonne mined	\$64.97	\$64.41	\$64.74	\$45.04
Processing Costs	per tonne milled	\$37.98	\$24.19	\$30.65	\$33.26
Site G&A Costs	per tonne milled	\$24.55	\$18.09	\$21.11	\$34.92



DIDIPIO RESTART

Achieving Full Operations within 12 Months

Achieving Full Op					1			
			Q3/21	Q4/21 Q	1/22	Q2/22	Q3/22	
	 Obtain business as usual regulatory document Community engagement Recruitment & training Deliver supplies & equipment Implement further COVID-19 restrictions 	ation		Ur	nderway	& ongoing	1	
CONCENTRATE	Receive transport permit from MGBTransport and sale of concentrate	Cash Flows 18,690oz Au, 3,565t Cu		ov	ver 5-6 w	livery of co eek period Il payment	, 90%	
	 Completion of required maintenance Testing and recommissioning 			Maintenance & recommissioning				
 PROCESSING Begin processing ore stockpiles Recommence construct of TSF lift 					Proc	cessing		
 Training operators Re-entry protocols and inspections Fleet & equipment recommissioning Stope development and filling Ramp-up of mining sequence (1.6 Mtpa) 				Pre-mir	ning logi	istics		
					Ramp-u	p UG minir	ng	
	 Initial production from open pit ore stockpiles Progressive introduction of higher-grade underground ore 			Produ	uction be	egins, ram	os-up	
GOLD & COPPER				Hig	gher-gra	ade UG ore	feed	
				Full undergro	ound min	ning rates		
			1	1				

2021 INITIATIVES

Focused on Delivering Value Over the Long-term



BUILD ON OUR TOP RATED ESG PERFORMANCE

Demonstrate the Company's leadership through continued investor engagement, ESG execution



DELIVER ON OUR COMMITMENTS

Acutely focused on driving operational excellence while effectively managing risks



ADVANCE SIGNIFICANT ORGANIC GROWTH OPPORTUNITIES

On-track to deliver sustained >500,000 ounces annual production at increasing margins



RESTART DIDIPIO OPERATIONS

Secured FTAA renewal; focused on restart of operations while working closely with stakeholders





Corporate Headquarters

Level 3, 99 Melbourne St. South Brisbane Qld, 4101 Australia T: +61 3 9656 5300 F: +61 3 9656 5333 info@oceanagold.com Americas Corporate Office Suite 350 4725 South Monaco Street Denver, Colorado, 80237 United States of America

oceanagold.com

CAUTIONARY STATEMENT

TECHNICAL DISCLOSURE

Waihi. Mineral Resources for Waihi have been verified, reviewed and approved by, or are based upon information prepared by or under the supervision of, P. Church. Information relating to Waihi exploration results in this presentation has been verified by, is based on and fairly represents information compiled by or prepared under the supervision of L. Torckler. Mine designs, schedules and economic analysis for Waihi have been verified, reviewed and approved by, or are based upon information prepared by or under the supervision of, T. Maton. Metallurgical and mineral processing information for Waihi has been verified, reviewed and approved by, or are based upon information prepared by or under the supervision of, D. Carr. D. Carr, P. Church, and T. Maton are Members and Chartered professionals with the Australasian Institute of Mining and Metallurgy while L. Torckler have sufficient experience, which is relevant to the style of mineralisation and type of deposits under consideration, and to the activities which they are undertaking, to qualify as Competent Persons as defined in the 2012 Edition of the "Australasian Code for Reporting of Exploration Results, Mineral Resources and Ore Reserves" ("JORC Code") and all are Qualified Persons for the purposes of the NI 43 101. Messrs Carr, Church, Maton and Torckler are employees of OceanaGold. Accordingly, each is not independent for purposes of NI 43-101. Each consents to the inclusion in this public presentation of the matters based on their information in the form and context in which it appears.

Macraes. The Mineral Resource estimates for Macraes have prepared under the supervision of S. Doyle. Any information regarding metallurgy or mineral processing at Macraes has been prepared, verified and approved by D. Carr. The open pit Mineral Reserves at Macraes have been prepared under the supervision of P. Doelman and the underground Mineral Reserves have been verified, reviewed and approved by T. Cooney. The cost estimation and economic evaluation has been prepared under the supervision of P. Doelman. Each of S. Doyle, D. Carr and P. Doelman are Qualified Persons under NI 43-101. All other scientific or technical information has been prepared, reviewed and approved by P. Doelman. Messrs Doelman and Doyle are full-time employees of the Company's subsidiary, OceanaGold (New Zealand) Limited while Messrs Carr and Cooney full-time employee of the Company's subsidiary, OceanaGold Management Pty Limited. Accordingly, each is not independent for purposes of NI 43-101. Messrs Carr, Cooney, Doelman and Doyle have reviewed and approved the scientific and technical information in this presentation related to Macraes in respect of which each is responsible and each consents to inclusion in this public presentation of the matters based on their information in the form and context in which it appears.

Haile. The Mineral Resource estimates for Haile have been prepared under the supervision of J. Moore. Any information regarding metallurgy or mineral processing has been prepared, verified and approved by D. Carr. The open pit Mineral Reserves have been prepared under the supervision of F. Rodrigues and the underground Mineral Reserves have been verified and approved by J. Poeck. The open pit and underground mining costs and economic evaluation have been prepared under the supervision of T. Cooney, Each of D. Carr, T. Cooney, J. Moore, J. Poeck, and F. Rodrigues are Qualified Persons under NI 43-101. Messrs Carr, Coney and Moore are full-time employees of the Company's subsidiary, OceanaGold Management Pty Limited. Accordingly, each is not independent for purposes of NI 43-101. J. Poeck is a registered member of the SME and a QP member of the MMSA. F. Rodrigues is a member of AusIMM and a QP member of the MMSA. Both are full time employees of SRK. D. Carr, T. Cooney, J. Moore, J. Poeck and F. Rodrigues have reviewed and approved the scientific and technical information in this presentation in the matters based on their information in the form and context in which it appears.

TECHNICAL REPORTS

For further scientific and technical information (including disclosure regarding mineral resources and mineral reserves) relating the Macraes Operation, the Didipio Operation, the Waihi Operation and the Haile Operation, please refer to the NI 43-101 compliant technical reports available at sedar.com under the Company's name.

