

## Q3 2019 RESULTS PRESENTATION

**November 1, 2019** 

CONSISTENTLY DELIVERING ON COMMITMENTS

INNOVATION | PERFORMANCE | GROWTH



## **Cautionary and Technical Statements**

#### **Cautionary Notes - Information Purposes Only**

The information contained in this presentation is provided by OceanaGold Corporation ("OGC") for informational purposes only and does not constitute an offer to issue or arrange to issue, or the solicitation of an offer to issue, securities of OGC or other financial products. The information contained herein is not investment or financial product advice and has been prepared without taking into account the investment objectives, financial situation or particular person. The views, opinions and advice provided in this presentation reflect those of the individual presenters only. No representation or warranty, express or implied, is made as to the fairness, accuracy, completeness or correctness of the information, opinions and conclusion contained in this presentation. To the maximum extent permitted by law, none of OGC or any of its directors, officers, employees or agents accepts any liability, including, without limitation, any liability arising out of fault or negligence, for any loss arising from the use of the information contained in this presentation. Furthermore, this presentation does not constitute an offer of shares for sale in the United States or to any person that is, or is acting for the account or benefit of, any U.S. person (as defined in Regulation S under the United States Securities Act of 1933, as amended (the "Securities Act")) ("U.S. Person"), or in any other jurisdiction in which such an offer would be illegal. OGC's shares have not been and will not be registered under the Securities Act.

#### Cautionary Statement Concerning Forward Looking Information

Certain information contained in this presentation may be deemed "forward-looking" within the meaning of applicable securities laws. Forward-looking statements and information relate to future performance and reflect OGC's expectations regarding the generation of free cash flow, execution of business strategy, future growth, future production, estimated costs, results of operations, business prospects and opportunities of OGC and its related subsidiaries. Any statements that express or involve discussions with respect to predictions, expectations, beliefs, plans, projections, objectives, assumptions or future events or performance (often, but not always, using words or phrases such as "expects" or "does not expect," "is expected," "anticipates" or "does not anticipate," "plans," "estimates" or "intends," or stating that certain actions, events or results "may," "could," "would," "might," or "will," be taken, occur or be achieved) are not statements of historical fact and may be forward-looking statements. Forward-looking statements are subject to a variety of risks and uncertainties which could cause actual events or results to differ materially from those expressed in the forward-looking statements and information. They include, among others, the accuracy of mineral reserve and resource estimates and related assumptions, inherent operating risks, and those risk factors identified in OGC's most recent annual information forms prepared and filed with securities regulators which are available on SEDAR at www.sedar.com under OGC's name.

There are no assurances OGC can fulfil forward-looking statements and information. Such forward-looking statements and information are only predictions based on current information available to management of OGC as of the date that such predictions are made; actual events or results may differ materially as a result of risks facing OGC, some of which are beyond OGC's control. Although OGC believes that any forward-looking statements and information contained in this presentation are based on reasonable assumptions, readers cannot be assured that actual outcomes or results will be consistent with such statements. Accordingly, readers should not place undue reliance on forward-looking statements and information. OGC expressly disclaims any intention or obligation to update or revise any forward-looking statements and information, whether as a result of new information, events or otherwise, except as required by applicable securities laws. The information contained in this release is not investment or financial product advice.

#### **Technical Disclosure**

Mineral Resources for Macraes have been verified and approved by, or are based upon information prepared by or under the supervision of S. Doyle; that relating to Waihi by P. Church; that relating to Didipio by J. G. Moore; and that relating to Macraes by P. Doelman for open pit and T. Maton for the underground. Mineral Reserves for Macraes have been verified and approved by, or are based upon information prepared by, or under the supervision of, P. Doelman for open pit and T. Maton for the underground; for that relating to Waihi by T. Maton for open pit and D. Townsend for underground; and that relating to Didipio by C. Fawcett. The Mineral Reserves and Resources for Haile have been verified and approved by, or are based upon information prepared by or under the supervision of B. van Brunt.

Information relating to Macraes exploration results in this presentation has been verified by, is based on and fairly represents information compiled by or prepared under the supervision of H. Blakemore; information relating to Waihi exploration results by L. Torckler; information relating to Didipio exploration results by J. Moore; and information relating to Haile exploration results by J. Jory.

P. Church, P. Doelman, S. Doyle, J. Jory, J. G. Moore, and T. Maton and are Members and Chartered professionals with the Australasian Institute of Mining and Metallurgy while H. Blakemore is a member of the Australian Institute of Geoscientists (AIG). Messrs Blakemore, Church, Doelman, Doyle, Jory, Moore, and Maton have sufficient experience, which is relevant to the style of mineralisation and type of deposits under consideration, and to the activities which they are undertaking, to qualify as Competent Persons as defined in the 2012 Edition of the "Australasian Code for Reporting of Exploration Results, Mineral Resources and Ore Reserves" ("JORC Code") and all are Qualified Persons for the purposes of the NI 43 101. Messrs Blakemore, Church, Doelman, Doyle, Jory, Moore, and Maton are employees of OceanaGold, and they consent to the inclusion in this public presentation of the matters based on their information in the form and context in which it appears. For further scientific and technical information (including disclosure regarding mineral resources and mineral reserves) relating the Macraes Operation, the Didipio Operation and the Haile Operation, please refer to the NI 43-101 compliant technical reports available at sedar.com under the Company's name.

#### **General Presentation Notes**

All AISC and cash costs are <u>net of by-product credits</u> unless otherwise stated All financials are denominated in US Dollars unless otherwise stated

## **Results Overview**

OPERATING RESULTS			
	Q3 2019	YTD 2019	
GOLD PRODUCTION	107.5	362.4	koz
GOLD SALES	94.3	341.1	koz
COPPER PRODUCTION	2.3	10.2	kt
COPPER SALES	_	6.9	kt
AISC	\$1,122	\$1,087	per oz sold
FINANCIAL RESULTS			

FINANCIAL RESULTS			
	Q3 2019	YTD 2019	
REVENUE	\$134	\$499	million
EBITDA	\$34	<b>\$169</b>	million
ADJUSTED NET PROFIT <sup>(1)</sup>	<b>\$(5)</b>	\$33	million
ADJUSTED <sup>(1)</sup> EPS (fully diluted)	\$(0.01)	\$0.05	
ADJUSTED <sup>(2)</sup> CFPS (fully diluted)	\$0.05	<b>\$0.26</b>	

<sup>1.</sup> Profit after income tax and before gain/loss on undesignated hedges and impairment charges

#### **OPERATIONS**

- Haile delivered third consecutive quarter of operating improvements
- Similar QoQ production at Haile & Macraes, both ops expected to be stronger in Q4

#### FINANCIAL

- Delivered similar QoQ group AISC despite no Didipio sales with lower AISC at Haile
- Revenue, EBITDA, earnings impacted by lower sales due to Didipio

#### **GROWTH**

- Development of Martha UG underway at Waihi
- Horseshoe UG permitting on-track
- Solid exploration results across the business

#### **ESG**

- Received Top Pollution Control Officer award in the Philippines
- Health and safety performance improvement due to Macraes & Haile

<sup>.</sup> Cash flow from operations before working capital movements

## **Didipio – A World Class Operation**

#### DIDIPIO IS THE TEMPLATE FOR RESPONSIBLE MINING

- FTAA RENEWAL PROGRESSING
- AWAITING OUTCOME OF LEGAL INJUNCTION AGAINST GOVERNOR "ORDER"
  - STRONG SOCIAL LICENSE TO OPERATE

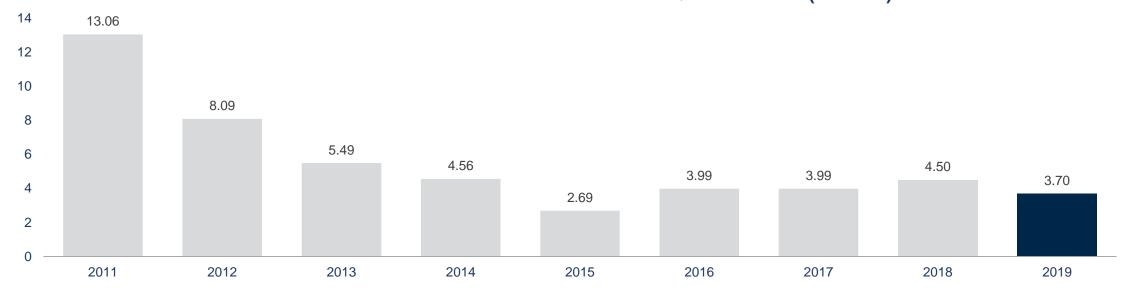


- DIRECT WORKFORCE: 1,500 (97% FILIPINOS, 59% LOCAL)
  - INDIRECT WORKFORCE: > 4,000 FROM NUEVA VIZCAYA & QUIRINO PROVINCES
  - DELIVERING SIGNIFICANT SOCIO-ECONOMIC BENEFITS TO BOTH PROVINCES



## **Health & Safety Performance**

#### **TOTAL RECORDABLE INJURY FREQUENCY RATE (12-MMA)**



#### Significant improvements at Haile and Macraes driving overall safety performance

- Didipio remains a sector leader in safety performance
- Haile demonstrating better safety leadership and results
- Macraes' continued demonstration of improving safety culture
- Waihi implementing actions from safety maturity survey intended to reduce TRIFR

## **Haile Operations Overview**

	Q3 2019	YTD 2019	
TRIFR (12-MMA)	-	6.7	per million work hours
GOLD PRODUCTION	36.8	99.7	koz
GOLD SALES	42.1	100.9	koz
CASH COSTS	\$888	\$896	per oz sold
AISC	\$1,106	\$1,366	per oz sold
OPERATING COSTS			
MINING COSTS	\$3.42	\$3.99	per tonne mined
PROCESSING COSTS	\$13.23	\$14.01	per tonne milled
SITE G&A COSTS	\$4.78	\$5.62	per tonne milled

#### **MINING**

- Mine movements up 36% QoQ
- Unit mining costs decreased 10% QoQ
- AISC decreased 20% QoQ
- September mining impacted by poor ground conditions at Snake Phase 1

#### **PROCESSING**

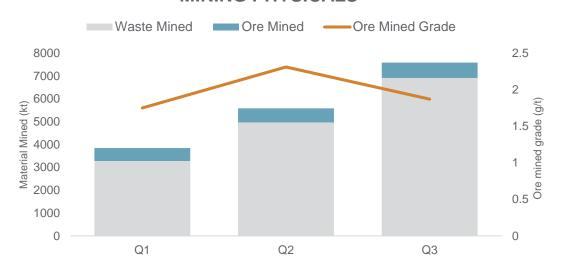
- Plant operating above 3.5 Mtpa at quarter-end;
   achieving record daily feed rates
- Head grade lower QoQ from delayed access to high grade, processing low-grade stockpiles in Sept
- Recoveries stable QoQ at higher throughput rates
- Unit processing costs decreased 12% QoQ

#### OUTLOOK

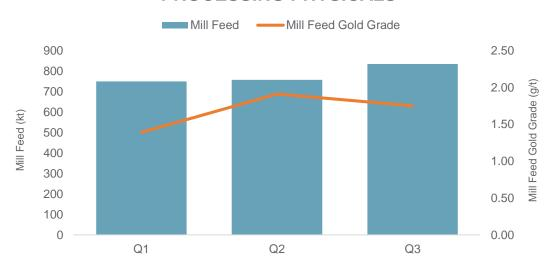
- Improved production expected in Q4
- Horseshoe UG permit on-track for Q1 2020;
   development commences Q3 2020

## **Haile Physicals**

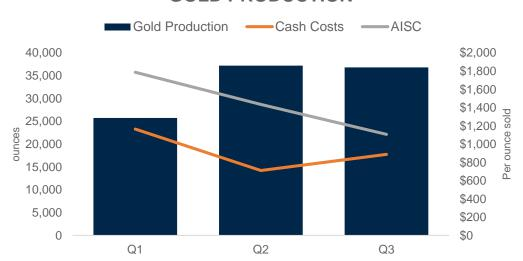
#### MINING PHYSICALS



#### PROCESSING PHYSICALS



#### **GOLD PRODUCTION**





## **Didipio Operations Overview**

	Q3 2019	YTD 2019	
TRIFR (12-MMA)	_	1.3	per million work hours
GOLD PRODUCTION	16.7	83.5	koz
GOLD SALES	(0.6)	60.2	koz
COPPER PRODUCTION	2.3	10.2	kt
COPPER SALES	_	6.9	kt
CASH COSTS	_	\$481	per oz sold
AISC	_	\$694	per oz sold
OPERATING COSTS			
UG MINING COSTS	-	\$39.34	per tonne mined
PROCESSING COSTS	\$8.04	\$6.18	per tonne milled
SITE G&A COSTS	\$9.63	\$6.56	per tonne milled

#### **MINING**

 Underground mining temporarily suspended in mid-July due to Governor of Nueva Vizcaya order to restrain operations

#### **PROCESSING**

- Predominantly processing low-grade stockpiles
- Completed 24-day scheduled shutdown in September for maintenance
- Processing temporarily suspended in Oct

#### **OUTLOOK**

- Revised group guidance based on no further production / sales in 2019
- Subject to change based on circumstances

## **Waihi Operations Overview**

	Q3 2019	YTD 2019	
TRIFR (12-MMA)	-	5.5	per million work hours
GOLD PRODUCTION	16.0	<b>52.3</b>	koz
GOLD SALES	15.3	50.5	koz
CASH COSTS	\$686	\$695	per oz sold
AISC	\$778	\$855	per oz sold
OPERATING COSTS			
MINING COSTS	\$43.16	\$49.74	per tonne mined
PROCESSING COSTS	\$27.05	\$27.39	per tonne milled
SITE G&A COSTS	\$19.04	\$20.27	per tonne milled

#### **MINING & PROCESSING**

Mining and production tracking to plan

#### **GROWTH**

- ~1km of development complete at Martha UG
- Exploration drilling continues to yield solid results
- Waihi district study expected in H1/20 and will include: production rates, capital & operating costs, timelines, economics

#### **OUTLOOK**

- Production similar in Q4
- Correnso production complete in Q1 2020
- Transitioning to production at Martha UG in 2021

## **Macraes Operations Overview**

	Q3 2019	YTD 2019	
TRIFR (12-MMA)	-	4.6	per million work hours
GOLD PRODUCTION	37.9	127.0	koz
GOLD SALES	37.6	129.5	koz
CASH COSTS	\$805	<b>\$718</b>	per oz sold
AISC	\$1,262	\$1,142	per oz sold
OPERATING COSTS			
MINING COSTS (Open Pit)	\$1.18	\$1.17	per tonne mined
MINING COSTS (Underground)	\$37.04	\$39.63	per tonne mined
PROCESSING COSTS	\$7.12	\$7.04	per tonne milled
SITE G&A COSTS	\$2.19	\$2.08	per tonne milled

#### **MINING**

- QoQ production flat as expected with higher head grade offset by decreased mill feed and recoveries
- Lower total mining movements due to longer haul distances

#### **GROWTH**

- Golden Point UG feasibility study in progress
- Exploration continues to yield significant results

#### **OUTLOOK**

Higher production expected in Q4



## **Financial Results Overview**

FINANCIAL OVERVIEW		Q3 2019	Q2 2019	YTD 2019
REVENUE	million	\$134	\$186	\$499
EBITDA	million	\$34	<b>\$71</b>	\$169
NPAT	million	<b>\$(22)</b>	<b>\$15</b>	<b>\$6</b>
ADJUSTED NET PROFIT <sup>(1)</sup>	million	<b>\$(5)</b>	\$22	\$33
ADJUSTED EPS(1)	\$/share	\$(0.01)	\$0.03	\$0.05
AVG GOLD PRICE (2)	US\$/oz	\$1,414	\$1,331	\$1,346
GOLD SALES	koz	94.3	125.6	341.1
CASH FLOW OVERVIE	W			
OPERATING CASH FLOW	million	\$33	\$86	\$158
INVESTING CASH FLOW	million	\$(54)	<b>\$(76)</b>	<b>\$(188)</b>
FINANCING CASH FLOW	million	\$(4)	<b>\$(10)</b>	\$(17)

#### **REVENUE & EBITDA**

- Decreased QoQ due to nil sales from Didipio, partially offset by higher gold price received
- Inventory remains available for sale on re-start

#### **PROFIT**

- NPAT includes \$17 million unrealized loss on hedging
- Q3 adjusted EPS reflects the reduction in EBITDA partially offset by lower D&A

#### **CASH FLOW**

- QoQ operating cash flow decrease from lower EBITDA related to Didipio
- Significant decrease in investing capital related to reduced investments at Haile and Didipio
- \$7.6 million in non-production costs at Didipio included in G&A

<sup>1.</sup> Earnings after tax and before gains/losses on undesignated hedges and impairment

Average prices received include adjustments on final settlement of provisional sales from prior periods

## **Capital Investment Overview**

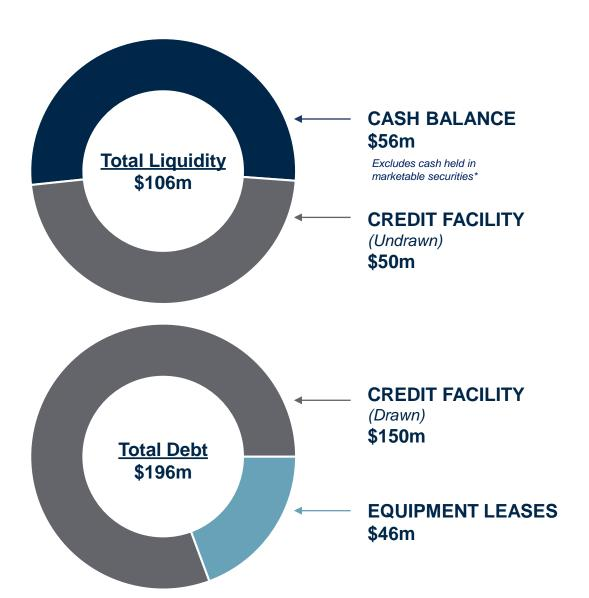
CONSOLIDATED (USDm)	Q3 2019	Q2 2019	YTD 2019	2019 UPDATED GUIDANCE
GENERAL OPERATING	7.7	12.1	32.7	40 - 45
GROWTH CAPITAL	24.1	30.4	69.6	100 – 105
PRE-STRIP & CAPITALISED MINING	11.3	29.6	57.5	63 – 68
EXPLORATION	11.7	9.9	31.4	37 – 42
TOTAL	54.8	82.0	191.2	240 – 260

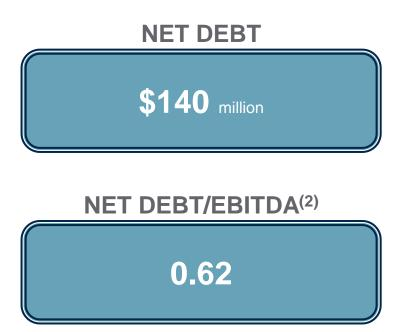
YTD 2019 (USDm)	HAILE	DIDIPIO	WAIHI	MACRAES	CORPORATE
GENERAL OPERATING	7.6	8.3	1.6	15.1	-
GROWTH CAPITAL	41.5	13.2	7.5	0.7	6.7
PRE-STRIP & CAPITALISED MINING	24.1	1.1	3.0	29.4	-
EXPLORATION	4.5	-	18.1	5.5	3.3
TOTAL <sup>(2)</sup>	77.7	22.6	30.2	50.7	10.0

Capital costs are based on accruals
 Subject to record dies.

<sup>2.</sup> Subject to rounding

## Balance Sheet Overview (as at 30 Sep 2019)





Commenced process of amending credit facility in-line with liquidity and growth plans.



# **OCEANAGOI**

## **Outlook**

#### **PRODUCTION**

- Increased production expected from Macraes and Haile
- Track record of operational improvements expected to continue at Haile
- Didipio guidance dependent on outcome of FTAA renewal & appeal process

#### **FINANCIAL**

- Q4 AISC expected to be lower with higher production at Macraes and Haile
- Full year AISC outlook broadly consistent with YTD assuming no Didipio

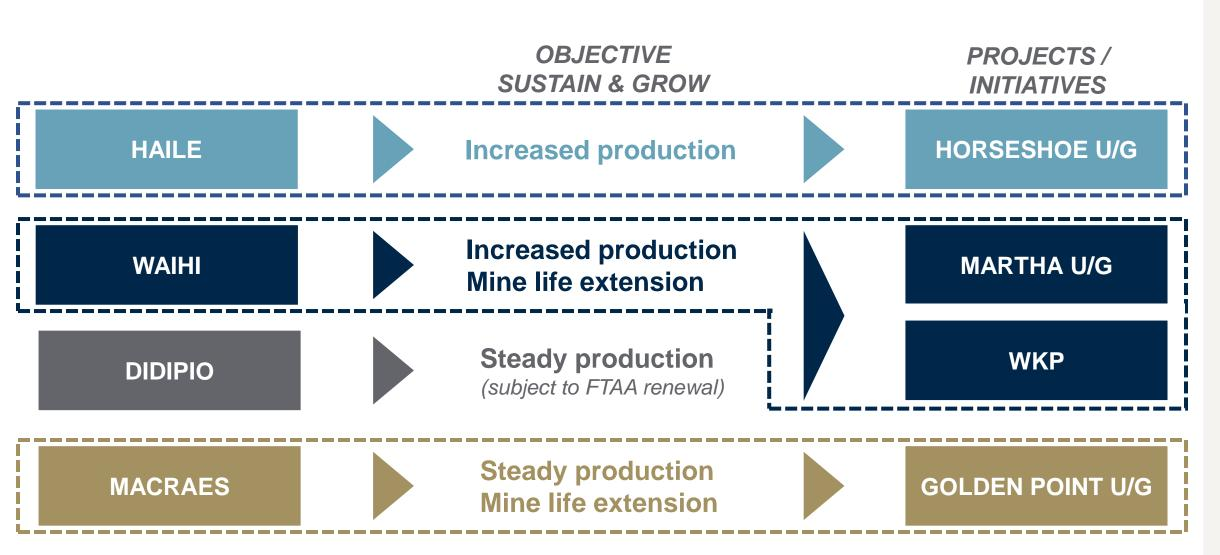
#### **GROWTH**

- Continued advancement of the Martha Underground development
- Horseshoe UG permitting on-track at Haile
- Extensive exploration drilling across the operational footprint

#### **ESG**

- Further improve safety culture and performance
- Continue to build upon our solid social license to operate

## **Organic Growth**





#### **Corporate Headquarters**

Level 14, 357 Collins Street Melbourne, Victoria, 3000 Australia

T: +61 3 9656 5300 F: +61 3 9656 5333 info@oceanagold.com

#### **Americas Corporate Office**

Suite 350 4725 South Monaco Street Denver, Colorado, 80237 United States of America

oceanagold.com